


Dear Customer.

We are pleased to present the 24th annual report summarizing the quality of the drinking water provided to you by the Lansing Board of Water & Light (BWL) for the 2021 calendar year. This Consumer Confidence Report is required by the Federal and State of Michigan Safe Drinking Water Acts (SDWA). This report discusses the source of your tap water, the results of tests we regularly conduct to assure the quality of your water and additional information you may wish to know about your drinking water.

As a publicly owned utility, the BWL encourages public interest and participation in decisions affecting the community's drinking water. The BWL's Board of Commissioners meet on the fourth Tuesday of every other month at our REO Town Depot Facility, 1201 S. Washington Avenue in Lansing. Meeting dates and times are published in advance and may be found on the BWL's website or by calling 517-702-6006. Our board meetings are open to the public.

As you may know, the Lansing Board of Water & Light (BWL) is conducting an ongoing investigation of groundwater impacts from its coal ash impoundments at Erickson Power Station. Initial testing has indicated elevated levels of boron outside of the Erickson property line. While boron is naturally occurring



in rock and groundwater, it's also associated with coal ash. The BWL is dedicated to determining the source of the elevated boron and continues to work with our consultant HDR, Inc. and state regulating agencies on this matter. If you have health related questions, please contact the Michigan Department of Health and Human Services (MDHHS) Lisa Fischer at 517-331-2523.

Water produced and distributed by BWL, which includes Delta Township and Westside Water, does not have elevated levels of boron and continues to meet or exceed all state and federal quality standards.

If you have questions or need further information on BWL's water, please contact me at water@lbwl. com or 517-702-7059.

Sincerely,

Angie Goodman

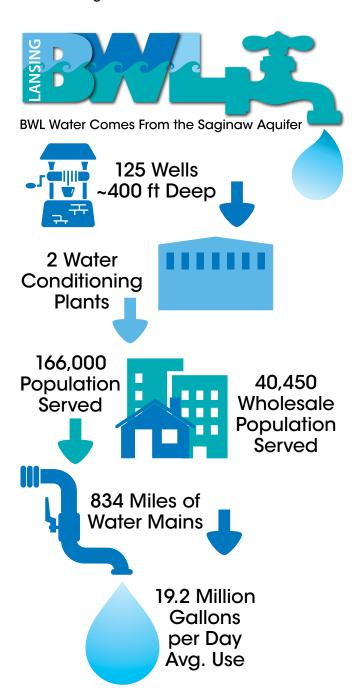
Water Quality Administrator



Lansing Board of Water & Light continues to meet or exceed all water quality standards established by the U.S. Environmental Protection Agency (EPA) and the Michigan Department of Environment, Great Lakes, and Energy (EGLE)

#### **About Us**

The BWL was established in 1885 by a vote of the people of Lansing to fund a publicly owned utility to meet their need for adequate fire protection, proper sanitation and improved street lighting for the city. The Lansing community and the BWL service territory have been very fortunate to be located over the center of the Saginaw Aquifer, which has been called one of the finest natural sources of groundwater ever discovered.



#### Recognitions

#### 2021 BWL Received the Richard Husby Public Awareness Award

This award recognizes a Michigan water utility, organization and/or individual for significant accomplishments in promoting awareness and understanding of the water supply issues among the public, through the development and implementation of public education activities.

Table of Contents
Water Source 4
Protecting Your Water Supply 4 & 11
Data Tables and Information 5
Unregulated Contaminants 8
Important Information About Lead 9
Typical Analysis of Conditioned Water 11
EPA Health Information
Contact Information12

#### **Water Source**

BWL drinking water comes from 125 groundwater wells that are approximately 400 feet deep. The source of this plentiful supply is an underground aquifer, which underlies much of the mid-Michigan region. Water from BWL wells is transported through large transmission mains to one of two water conditioning plants.

The plants soften the water by removing about 80 percent of the hardness. The softened water is then disinfected, fluoridated, treated with corrosion control, filtered and stored in reservoirs for distribution to customers. Lansing is one of the largest communities in the country to rely exclusively on groundwater to meet its drinking water requirements.

## **Protect Your Water Supply**

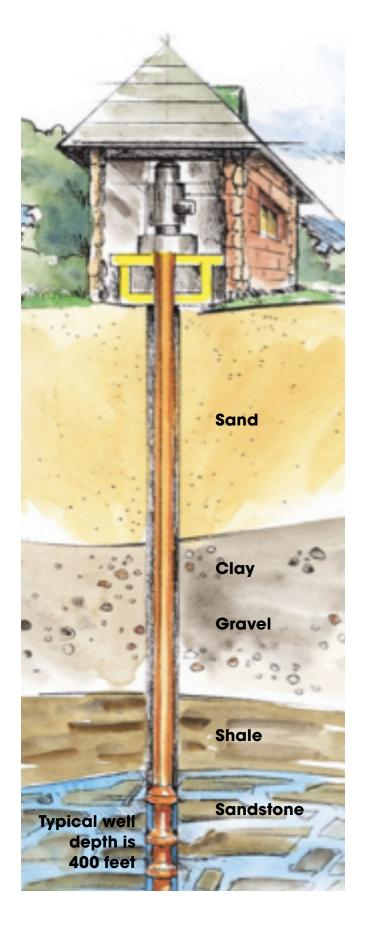


The BWL actively supports regional wellhead protection activities and has an award-winning Wellhead Protection Program. The United States Geological Survey has developed a regional aquifer computer model of the mid-Michigan

area that provides important information about the groundwater supplies. Major support for the project was provided through a stateadministered wellhead protection grant to the BWL.

Lansing's drinking water source is largely protected from contamination or direct contact with surface waters by layers of clay and shale. There are areas at the surface, however, that directly contribute to the aquifer without the protection of clay and shale layers.

In 2003, EGLE assessed the vulnerability of the aquifer to impacts from human activities. Because there are several known and potential sources of contamination in and near the BWL's wellhead protection areas, the aquifer in this region has been assessed as "highly susceptible" to contamination. If you desire more information on this local Source Water Assessment, contact BWL's Water Quality Administrator at 517-702-7059 or water@lbwl.com.



## How to Read the Water Quality Data Tables

The BWL conducts frequent tests of the water and the following tables list parameters, even in the smallest traces, which may be associated with health, aesthetics, or no established standards. Drinking water may reasonably be expected to contain at least small amounts of some parameters and this does not necessarily indicate a health risk. These tables contain the name, the highest level allowed if regulated, the ideal goals for public health if established, the amount detected and the usual sources of such parameter. The tables do not list the hundreds of parameters for which the BWL tested but did not detect a presence.

Unless otherwise noted, the data presented in this table is from testing done January 1 – December 31, 2021. The BWL can monitor for certain parameters less often than once per year because the concentrations are not expected to vary significantly from year to year. While all the data are representative of the BWL's water quality, some results are more than one year old.

### **Key to Tables** AL Action Level: The concentration of a contaminant which, if exceeded, triggers treatment or other requirements that a water system must follow. П Level 1 Assessment: A study of the water supply to identify potential problems and determine (if possible) why total coliform bacteria have been found in our water system. Level 2 Assessment: A very detailed study of the water system to identify potential problems L2 and determine (if possible) why an E. coli MCL violation has occurred and/or why total coliform bacteria have been found in our water system on multiple occasions. **MCL** Maximum Contaminant Level: The highest level of a contaminant that is allowed in drinking water. MCLs are set as close to the MCLGs as feasible using the best available treatment technology. Maximum Contaminant Level Goal: The level of a contaminant in drinking water below **MCLG** which there is no known or expected risk to health. MCLGs allow for a margin of safety. **MRDL** Maximum Residual Disinfectant Level: The highest level of a disinfectant allowed in drinking water. There is convincing evidence that the addition of a disinfectant is necessary for control of microbial contaminants. MRDLG Maximum Residual Disinfectant Level Goal: The level of a disinfectant in drinking water below which there is no known or expected risk to health. MRDLGs do not reflect the benefits of the use of disinfectants to control microbial contamination. N/A **Not Applicable** ND Not detectable at testing limit pCi/L Picocuries per liter (a measure of radioactivity) Parts Per Billion, or micrograms per liter (ug/l) (equivalent to one penny in \$10,000,000). **PPB PPM** Parts Per Million, or milligrams per liter (mg/l) (equivalent to one penny in \$10,000).

## **2021 Regulated Detected Contaminants Tables**

## **Substances Measured in the Distribution System**

#### **Total Coliform Bacteria**

As referenced by the EPA, total coliforms are a group of related bacteria that are (with few exceptions) not harmful to humans. A variety of bacteria, parasites and viruses, known as pathogens, can potentially cause health problems if humans ingest them. The EPA considers total coliforms a useful indicator of pathogens, such as E. coli, for drinking water. Total coliforms are used to determine the adequacy of water treatment and the integrity of the distribution system.

https://www.epa.gov/dwreginfo/revised-total-coliform-rule-and-total-coliform-rule

Microbial Contaminants	Number Detected	L1 Assessment Triggered?	L2 Assessment Triggered?	Major Sources	Violation?
Total Coliform Bacteria 1		No	No	Naturally present in the environment	No
E. coli	0	No	No	Human or animal fecal waste	No

#### **Disinfectants and Disinfection By-Products**

The BWL adds chloramine to its water at the conditioning plants to protect against bacterial growth. Chloramine is used instead of other disinfectant options because it minimizes the number and level of chlorination byproducts, persists longer in the distribution system and leaves little or no unpleasant odor and taste. The following table lists the chloramine levels and disinfection byproducts created by the reaction of our chloramine treatment and naturally occurring organic compounds.

Regulated Contaminant	Unit	MCL	MCLG	Highest Average Detected Level	Range of Detected Levels	Major Sources	Violation?
Haloacetic Acids (HAA5)	PPB	60	N/A	2.6	1.4 to 4.1	By-product of drinking water disinfection	No
Total Trihalomethanes (TTHMs)	PPB	80	N/A	4.2	2.9 to 5.5	By-product of drinking water disinfection	No
Chloramines	PPM	MRDL 4	MRDLG 4	2.1	0.44 to 2.8	Water additive to control microbes	No

## **Substances Measured at the Water Conditioning Plant**

Regulated Contaminant	Unit	MCL	MCLG	Highest Detected Level	Range	Date Tested	Major Sources	Violation?
Fluoride	PPM	4	4	0.62	0.20 to 0.62	7/27/21	Erosion of natural deposits; water additive which promotes strong teeth; discharge from fertilizer and aluminum factories.	No

Radioactive Contaminant	Unit	MCL	MCLG	Highest Detected Level	Range	Date Tested	Major Sources	Violation?
Radium 226 and 228	pCi/L	5	0	1.95 <u>+</u> 0.44	0.84 <u>+</u> 0.51 to 1.95 <u>+</u> 0.44	7/7/16	Erosion of natural deposits.	No

Special Monitoring (Not Regulated)	Unit	MCL	Highest Detected Level	Range	Date Tested	Major Sources	Violation?
Sodium	PPM	Not Established	100	99 to 100	7/9/20	Natural constituent of groundwater.	N/A

## 2020 Lead and Copper - Monitoring at Customers' Tap

Contaminant Subject to AL	Unit	AL	MCLG	9 out of 10 homes were below a level of:	# of samples above the action level:	Range of Individual Sample Results:	Major Sources	Violation?
Copper	PPM	*1.3 at 90th percentile	1.3	0	0	0.0 to 0.0	Corrosion of household plumbing systems; erosion of natural deposits.	No
Lead	PPB	**15 at 90th percentile	0	2	1	0 to 18***	Lead service lines, corrosion of household plumbing including fittings and fixtures; Erosion of natural deposits.	No

#### **Water Quality Table Footnotes:**

- \* 9 out of 10 homes tested must show a concentration equal to or lower than 1.3 parts per million
- \*\* 9 out of 10 homes tested must show a concentration equal to or lower than 15 parts per billion

## **Unregulated Contaminants**

Unregulated contaminants do not have an MCL or MCLG but are reported to and evaluated by EGLE and EPA. Monitoring helps the EPA determine which areas of the country these contaminants are being detected and to develop future regulations. As our customers, you may request the results of our tests by contacting the BWL's Water Quality Administrator at 517-702-7059 or <a href="water@lbwl.com">water@lbwl.com</a>.

Unregulated Contaminants	Unit	Average Detected Level	Range	Date Tested	Major Sources
Manganese	PPB	0.54	0.44-0.67	Mar & Aug 2020	Natural constituent of groundwater
HAA5	PPB	2.25	1 <i>.7</i> 4-3.133	Mar & Aug 2020	By-product of disinfection
HAABr	PPB	0.31	0-0.46	Mar & Aug 2020	By-product of disinfection
HAA9	PPB	2.56	2.20-3.46	Mar & Aug 2020	By-product of disinfection

## **Contaminants of Emerging Concern**

The BWL monitors for Perfluorinated Compounds (PFAS), which include PFOS and PFOA, at the entry point to the distribution system annually and no PFAS has been detected.

The BWL monitored for 1,4-Dioxane, at the entry point to the distribution system in 2015 and it was detected at trace levels at our Dye Water Conditioning Plant (less than 0.2 ppb). The EPA has established a lifetime health advisory level of 200 ug/L (or ppb), and the EGLE established an action level of 7.2 ppb (consistent with the Part 201 Residential Drinking Water Cleanup Criterion). The BWL continues to monitor 1,4-Dioxane quarterly at our Dye Water Conditioning Plant so we can respond accordingly if needed.

For additional information on Contaminants of Emerging Concern, visit lbwl.com/customers/water-resource-center/contaminants-emerging-concern

<sup>\*\*\*</sup> One home out of 51 homes sampled showed a result at 18 ppb, the customer installed a new water heater the day prior to sampling and may have dislodged a lead particle from the water heater. A resample at the home had a 2 ppb result. All other homes sampled during compliance were between 0 and 2.2 ppb.

#### **Fluoride**

The raw water coming into the BWL's two water conditioning plants has a naturally occurring level of fluoride of approximately 0.35 ppm. The BWL adds fluoride to the water to bring it to the optimal level of 0.7 ppm recommended by the Center for Disease Control and Prevention and the U.S. Public Health Service and approved by the EPA.

As stated on the www.CDC.gov/fluoridation/safety website, the "CDC monitors the public health benefits and risks of community water fluoridation from studies published by panels of experts from health and scientific fields. These reviews, conducted over many years, have concluded that water fluoridation is both safe and effective."

Further information about fluoride in drinking water, including specific information about infants, can be obtained from the CDC website at www.cdc. gov/fluoridation





## Let's Celebrate Five Years Since BWL Removed the Last Lead Service Line

BWL employees and all members of the community, let's celebrate the 5-year anniversary of removing the last lead service line! In December 2016, the BWL joined Madison, Wisconsin as the second water utility in the nation to have removed all active lead service lines. The project began in 2004 and removed 12,150 active lead service lines at a cost of \$44.5 million. The BWL replaced the connection from the water main to the meter, which the BWL owns, at a home or business.

In addition to removing the lead service lines, the BWL also uses a corrosion control additive to create a protective coating in the water mains, service lines and indoor plumbing. To assure that these strategies are effective, the BWL conducts daily monitoring at the plant for corrosion control concentrations and periodic monitoring in the distribution system for corrosion control, and lead and copper in the drinking water. These are just a few of the many tests performed by the BWL to assure the water remains safe.

The BWL's compliance monitoring is every three years for lead and copper and was last sampled in June 2020.



## Important Information About Lead

If present, elevated levels of lead can cause serious health problems, especially for pregnant women and young children. Lead in drinking water comes primarily from materials and components associated with water service lines and home plumbing. The BWL is responsible for providing high-quality drinking water but cannot control the variety of materials used in plumbing components. When your water has been sitting for several hours, you can minimize the potential for lead exposure by flushing your tap for 30 seconds to 2 minutes before using water for drinking or cooking.

Infants and children who drink water containing lead could experience delays in their physical or mental development. Children could show slight deficits in attention span and learning abilities. Adults who drink this water over many years could develop kidney problems or high blood pressure.

If you are concerned about lead in your water, you may wish to have your water tested. Information on lead in drinking water, testing methods and steps you can take to minimize exposure is available from the Safe Drinking Water Hotline (800-426-4791) or at <a href="http://water.epa.gov/drink/info/lead/index.cfm">http://water.epa.gov/drink/info/lead/index.cfm</a>

## Is There Lead in My Water?

There is no detectable lead in BWL drinking water when it leaves our conditioning plants. However, since water is naturally corrosive, small amounts of lead can dissolve into your drinking water if your water sits for several hours in contact with household plumbing fixtures, solder or faucets. The corrosion control additive the BWL uses creates a protective coating to reduce or eliminate the risk of exposure, but the EPA recommends additional steps you can take.



Arrangements can be made for water testing through your county health department and each test costs about \$20.



For more information, visit: epa.gov/safewater





## **Typical Analysis of Conditioned Water**

The BWL performs an average of 16,000 water quality tests per year. This table represents results of typical concentrations and ranges of other parameters present in your water supply. These results are within acceptable ranges. The results can vary depending on the wells that are in use, the time of the year and the different areas of the water distribution system. For a PDF version of this list, please visit the BWL website at <a href="mailto:lbwl.com/water">lbwl.com/water</a> and click the Typical Analysis of Conditioned Water.

	11.5	Your Water Results				
Parameter	Units	Typical Concentration	Range			
Calcium (as CaCO3)	PPM	60	40-70			
Magnesium (as CaCO3)	PPM	42	33-58			
Hardness* (as CaCO3)	PPM	98	86-130			
Carbonate (as CaCO3)	PPM	22	17-27			
Bicarbonate (as CaCO3)	PPM	16	13-23			
Total Alkalinity (as CaCO3)	PPM	35	31-51			
Iron*	PPM	0.1	0.1-0.25			
Sulfate*	PPM	104	80-170			
Chloride*	PPM	70	50-100			
Phosphate, Ortho (as P)	PPM	0.3	0.1-0.6			
рН	pH units	9.4	9.0-10			
Conductivity*	υS/cm	580	450-730			

<sup>\*</sup>These parameters will typically be at the high end of the range during high demand periods in the summer months of June, July and August.

#### Conserve:

Saving water reduces energy costs and helps keep more water in our lakes, rivers and groundwater supply.

## **Protect Your Water Source**

Actions taken on the surface can impact the groundwater we drink.

Help protect this essential resource!

#### Never Flush: any iter

Many items
containing
toxins are
non-biodegradable.
They clog pipes, destroy
protective bacteria and
wreak havoc at the
Wastewater Treatment
Plant. For a complete
list, visit
epa.gov/septic.

# Waste Disposal:

Properly dispose of waste such as gasolines, oils, pesticides, paints, and antifreeze. Toxic substances poured/spilled on the ground or down a drain can contaminate the water you drink.

#### **Medications:**

Prescription and over-the-counter drugs are NOT safe to flush. They break down in the water and wastewater treatment plants. Treatment plants are not equipped to remove them and they end up back in our water supply. Visit

Michigan.gov/egledrugdisposal to find a place to dispose of them properly.

## General Health Information Provided by the EPA

In order to ensure that tap water is safe to drink, the U.S. Environmental Protection Agency (EPA) prescribes regulations that limits the amount of certain contaminants in water provided by public water systems. United States Food and Drug Administration (FDA) regulations also establish limits for contaminants in bottled water, which must provide the same protection for public health.

Drinking water, including bottled water, may reasonably be expected to contain at least small amounts of some contaminants. The presence of contaminants does not necessarily indicate that water poses a health risk. More information about contaminants and potential health effects can be obtained by calling the **EPA's Safe Drinking Water Hotline (800-426-4791)**.

The sources of drinking water (both tap water and bottled water) include rivers, lakes, streams, ponds, reservoirs, springs and wells. As water travels over the surface of the land or through the ground, it dissolves naturally occurring minerals and radioactive material, and can pick up substances resulting from the presence of animals or from human activity.

Contaminants that may be present in source water include:

- **Microbial contaminants**, such as viruses and bacteria, which may come from sewage treatment plants, septic systems, agricultural livestock operations and wildlife.
- **Inorganic contaminants**, such as salts and metals, which can be naturally occurring or result from urban stormwater runoff, industrial or domestic wastewater discharges, oil and gas production, mining or farming.
- **Pesticides and herbicides**, which may come from a variety of sources such as agriculture, stormwater runoff and residential uses.
- Organic chemical contaminants, including synthetic and volatile organics, which are
  byproducts of industrial processes and petroleum production, can also come from gas stations,
  urban stormwater runoff and septic systems.
- Radioactive contaminants, which can be naturally occurring or be the result of oil and gas
  production and mining activities.

Some people may be more vulnerable to contaminants in drinking water than the general population. Immunocompromised persons such as persons with cancer undergoing chemotherapy, persons who have undergone organ transplants, people with HIV/AIDS or other immune system disorders, some elderly and infants can be particularly at risk of infections. These people should seek advice about drinking water from their healthcare providers. EPA/CDC guidelines on appropriate means to lessen the risk of infection from microbial contaminants are available from the Safe Drinking Water Hotline (800-426-4791).

For more information about our water quality, please contact the BWL's Water Quality Administrator at 517-702-7059 or <a href="water@lbwl.com">water@lbwl.com</a>. Learn more about the BWL water system at <a href="www.lbwl.com/">www.lbwl.com/</a>. Water. For more information about safe drinking water, visit the U.S. Environmental Protection Agency (EPA) at <a href="www.epa.gov/safewater/">www.epa.gov/safewater/</a>.



PO Box 13007 Lansing, MI 48901 517-702-6006 Ibwl.com

